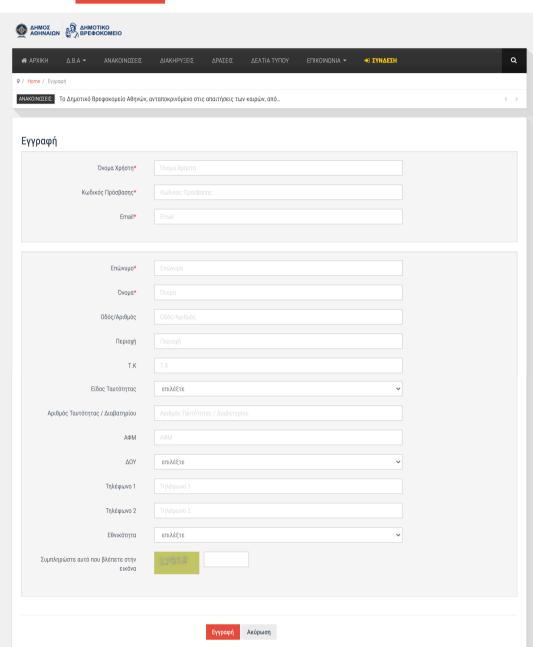
CONNECTION INSTRUCTIONS/ CREATION OF ACCOUNT

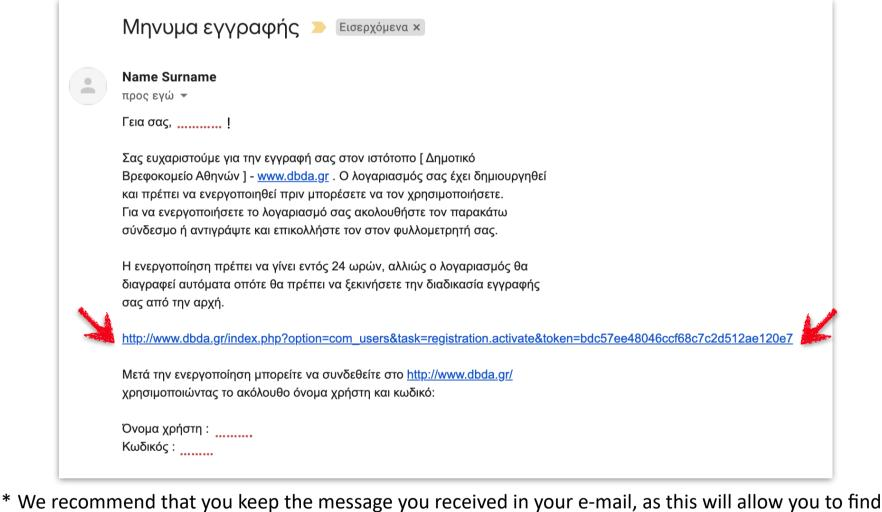
1. On the home page, select **⇒** ΣΥΝΔΕΣΗ



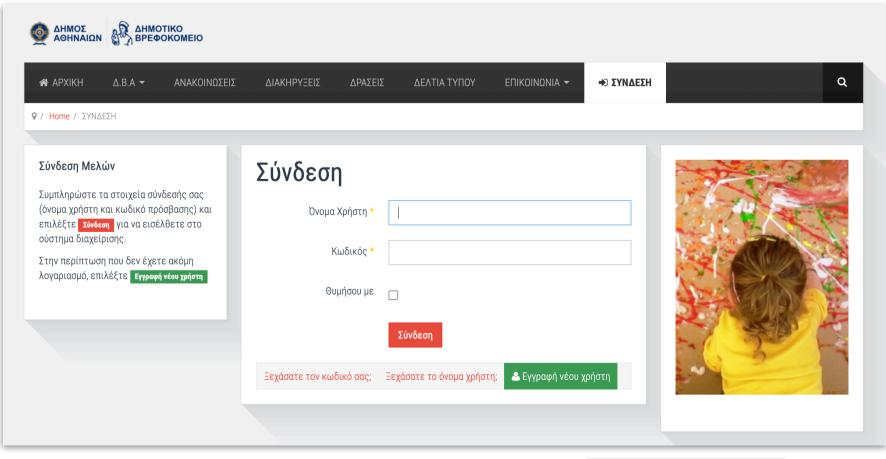
2. If you are not a user of the application, select ΔΕγγραφή νέου χρήστη. Be sure to fill in as mandatory the fields with an asterisk (*), while the rest as optional. In the last field, fill in exactly the details that appear in the icon and select Εγγραφή



- * Carefully fill in all the details and especially your e-mail.
- 3. To activate your account, select the link included in the e-mail you will receive (please check the junk mail / spam in case you do not receive a message in the Inbox). You now have a new user account.



- your username and password, in case you forget them.
- 4. In order to sign in, in the future, enter your User Name ("Όνομα Χρήστη") & Password (Κωδικός"), exactly as you had filled them out, during your registration process and select Σύνδεση



* In case you do not remember your username or password, select Ξεχάσατε τον κωδικό σας; (forgot

WITH THE COMPLETION AND SUBMISSION OF YOUR APPLICATION.

password) or Ξεχάσατε το όνομα χρήστη; (forgot user name).